


USB5 LED FLEXLIGHT ADJUSTABLE-MOBILE OPERATIONS DESKTOP ACCESSORY


Installation Instructions

425-2082






1. Remove back right bottom corner screw from the A-MOD with 1/8" Allen wrench.



2. Place keyboard mount on bottom corner, standoff will fit into the diagonal hole where screw was removed.



3. Attached with longer provided screw and lock washer in 425-2082 Keyboard kit.

If you have questions or need further assistance please call Technical Support: 1.877.455.6886



209 W. EASY ST., ROGERS, AR 72756 • JOTTOPUBLICSAFETY.COM • 9/24 Jotto Desk" is a patented product and Registered Trademark of Assembled Products" Corporation. Specifications subject to change without notice.

050-0068-00



JOTTOPUBLIK 155-6886